
### N 50, Built-in oven, Stainless steel B4ACM5HH0B









#### Optional accessories

Z11AB15A0 Baking tray, non-stick ceramic coated

Z11CB10E0 Baking tray, grey enamelled

Z11CR10X0 Baking and roasting grid (standard)

Z11GT10X3 Glass roasting dish, 5,4l

Z11TF36X0 3 level telescopic rails, full ext

Z11TI15X0 Cliprails Z1913X0 Baking Stone

Z19DD10X0 Steam set for ovens

## Built-in oven with Slide&Hide $^{\scriptsize @}$ - unrestricted access to the oven interior

- $\sqrt{\mbox{Slide\&Hide@-}}$  unrestricted access in the oven interior and easy handling due to rotating handle
- $\sqrt{\rm CircoTherm^{\odot}}$  our smart hot-air solution for simultaneous baking and roasting on up to three levels
- $\sqrt{\ }$  Eco Clean with Base Clean the duo that makes oven cleaning easier
- $\sqrt{\,}$  LCD-Display simple, straightforward with large characters for clear reading
- $\sqrt{\,}$  Home Connect rediscover your kitchen with our connected home appliances, from wherever you are.
- $\sqrt{\mbox{SinglePoint MeatProbe}}$  ensures meats are cooked perfectly every time
- $\sqrt{\,}$  Clip-on Rail easily removed and installed telescopic rails for flexible use on all shelf levels

#### Features

#### Technical Data

Color / Material Front : Stainless steel

Construction type: Built-in

Integrated Cleaning system: Catalytic all sides, Catalytic all sides,

Hydrolytic

Required niche size for installation (HxWxD) : 585-595 x 560-568 x

550

Dimensions of the product (mm) :  $595 \times 594 \times 548$ 

Dimensions of the packed product (HxWxD) (mm) :  $675 \times 690 \times 660$ 

Control Panel Material : Glass Door Material : Glass Net weight (kg) : 36.547 Usable volume of cavity (I) : 71

Cooking method : Bottom heat, Bread Baking Setting, Conventional

heat, Full width grill, Hot Air, Hot air grilling, Pizza setting

First cavity material: Other Oven control: electronic Number of interior lights: 1 Approval certificates: CE, VDE

Length of electrical supply cord (cm): 120

EAN code: 4242004245490 Number of cavities (2010/30/EC): 1 Energy efficiency class (2010/30/EC): A

Energy consumption per cycle conventional (2010/30/EC) : 1.04 Energy consumption per cycle forced air convection (2010/30/EC) :

0.8

Energy efficiency index (2010/30/EC): 95.3

Connection rating (W): 2990

Current (A): 13 Voltage (V): 220-240 Frequency (Hz): 50; 60 Plug type: no plug



# N 50, Built-in oven, Stainless steel B4ACM5HH0B

#### **Features**

#### Design

- LCD-Display Control (white)
- Enamel grey

#### Features

- HomeConnect ready on WLAN
- Control panel lock Automatic safety switch off Residual heat indicator Door contact switch
- Temperature proposal Actual temperature display Heating up indicator Sabbath setting Automatic start
- Single-point meat probe
- Interior halogen light

#### Cleaning

- EcoClean Direct : ceiling, back panel, side liners
- EcoClean programme, Base Clean programme

#### Programmes/functions

- Rapid heat
- Cooling fan

#### Accessories

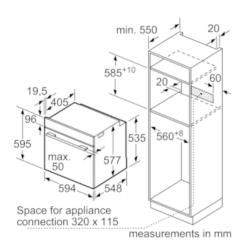
- 1 Clip rail, Stop function
- 1 x enamel baking tray, 1 x combination grid, 1 x universal pan

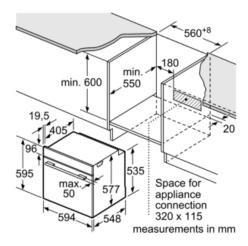
#### Performance/technical information

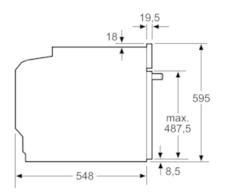
- Energy efficiency rating (acc. EU Nr. 65/2014): A Energy consumption per cycle in conventional mode: 1.04 kWh Energy consumption per cycle in fan-forced convection mode: 0.81 kWh Number of cavities: Main cavity Heat source: electrical Cavity volume: 71 litre
- Total connected load electric: 2.99 KW
- 120 cm Cable length
- Nominal voltage: 220 240 V
- Appliance dimension (hxwxd): 595 mm x 594 mm x 548 mm
- Niche dimension (hxwxd): 585 mm 595 mm x 560 mm 568 mm x 550 mm
- Please refer to the dimensions provided in the installation manual

# N 50, Built-in oven, Stainless steel B4ACM5HH0B

### Dimensioned drawings

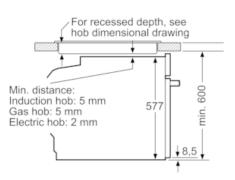






measurements in mm

Installation with a hob.



measurements in mm

If the appliance will be installed underneath a hob, the following worktop thicknesses (including substructure if necessary) must be taken into account.

Hob type	min. workt	p thickness	
	fitted	flush	
Induction hob	37 mm	38 mm	
Full surface Induction hob	47 mm	48 mm	
Gas hob	30 mm	38 mm	
Electric hob	27 mm	30 mm	